


Township of Alnwick/Haldimand

2023 FINAL BUDGET FEBRUARY 16, 2023

Nicole Leach-Bihun, CPA - Treasurer



2023 BUDGET TIMELINES

- Mid September 2022 Donation Letters for organizations requesting donations were sent out and application forms posted on the municipal website
- November 3 Met with Department Heads regarding budget dates and details
- November 28 Budget templates were sent to all department heads
- December 12 December 22 initial budgets reviewed by Treasurer with Department Heads
- January 3 9 initial draft budget prepared
- January 10-17 final review by Treasurer with Department Heads/

2023 BUDGET TIMELINES CON'T

- January 11 notice placed on Let's Talk website of budget meeting dates and process for submitting questions and deadline for submission of February 6, 2023
- January 18-25 final preparation of draft budget and review by CAO
- January 19th Council meeting further instruction given regarding submission of questions for the February 16th meeting
- January 31, February 1, February 2, & February 6 meetings were held with Council to go over the first draft of the budget
- At the end of day four, Council tasked the CAO and Treasurer, with speaking with department heads to reduce the operating budgets by a further 1%, and contribute any savings found to working capital for future capital needs

2023 BUDGET TIMELINES CON'T

- Council also requested that in making these changes that the after growth levy increase be maintained at 6%
- ▶ February 7 8 Discussions took place and changes were completed (see green highlights in the budget)
- ► The changes made were given to the clerk on February 9th to be incorporated in the February 16th Budget Meeting
- February 16, 2023, Final Budget Presentation was scheduled with questions submitted by the public.
- ▶ If no further changes are required we will have a special budget meeting to pass the levy by-law on February 22nd

2023 BUDGET IMPACT

The Township of Alnwick/Haldimand tax rate increase for 2023 is 5.48 percent.

This equates to a \$30.50 per 100,000 of assessment for the residents of Alnwick/Haldimand for the lower tier portion of the taxes.

Reassessment dates have not been communicated by MPAC at this time.

Consumer Price Index for Ontario, averaged year over year inflation rate for 2022 of 7.138%

Cost Of Living Allowance (COLA) increase for township wages for 2023 was approved at 3.0%.

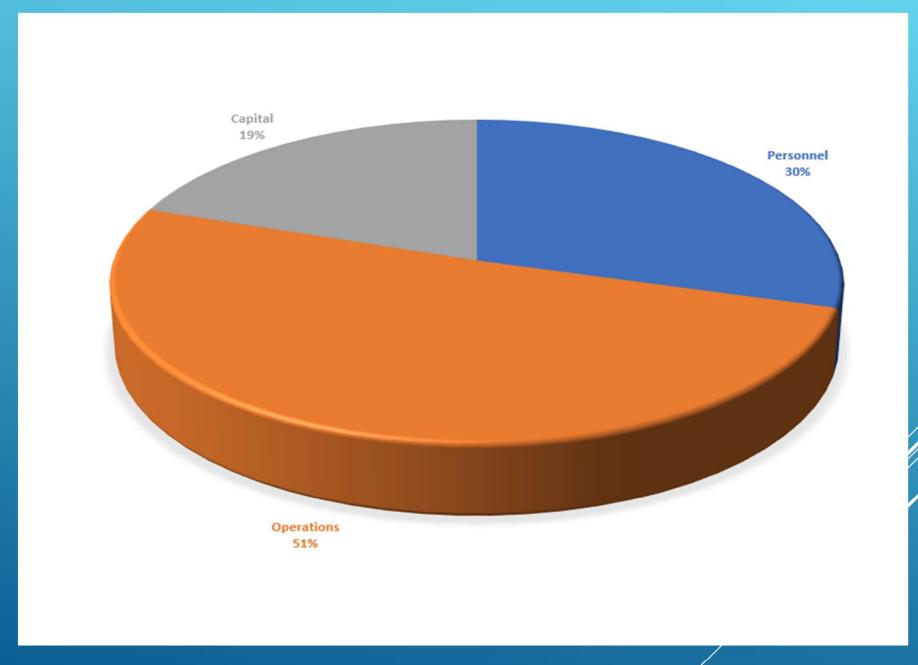
2023 BUDGET SUMMARY

| | Revenues | Expenses | 2023 Raised By Taxation | 2022 Raised By Taxation | 2021 Raised By Taxation | 2020 Raised By Taxation | 2019 Raised By Taxation |
|----------------------------|------------|------------|-------------------------------|-------------------------------|-------------------------------|-------------------------------|-------------------------------|
| | | | | | | | |
| Other Revenues | -289,020 | 0 | -289,020 | -291,000 | -260,100 | -268,600 | -222,600 |
| Council | -10,000 | 183,014 | 173,014 | 199,903 | 215,250 | 229,336 | 142,300 |
| Admin | -1,188,393 | 2,041,789 | 853,396 | 780,381 | 713,590 | 632,150 | 573,300 |
| H & S | 0 | 0 | 0 | 0 | 45,100 | 44,100 | 0 |
| Fire | -855,060 | 1,969,758 | 1,114,698 | 873,293 | 724,903 | 678,800 | 838,675 |
| Building/By-Law | -271,436 | 314,727 | 43,290 | 64,208 | 57,175 | 46,770 | 0 |
| Animal Control/Livestock | -6,200 | 37,572 | 31,372 | 31,200 | 33,000 | 33,000 | 33,000 |
| Public Works | -2,184,132 | 5,478,963 | 3,294,831 | 3,179,671 | 3,008,929 | 2,973,724 | 2,508,700 |
| Environmental/Conservation | 0 | 154,035 | 154,035 | 145,982 | 135,555 | 128,111 | 118,100 |
| Heritage | -52,500 | 53,698 | 1,198 | 3,519 | 1,405 | 3,020 | 6,500 |
| Rec & Culture | -124,694 | 246,760 | 122,066 | 102,845 | 74,655 | 111,820 | 132,275 |
| Library | -28,711 | 301,997 | 273,286 | 262,905 | 254,666 | 257,607 | 224,288 |
| Parks & Recreation | -292,440 | 673,179 | 380,739 | 314,701 | 411,990 | 414,330 | 466,475 |
| Emergency Measures | 0 | 15,286 | 15,286 | 18,066 | 24,666 | 29,316 | 27,000 |
| Police Services Board | -36,625 | 1,085,601 | 1,048,976 | 1,039,857 | 1,038,449 | 1,053,659 | 1,032,700 |
| Community Policing | -24,763 | 24,763 | 0 | 0 | 1,250 | 1,300 | 1,600 |
| Cemeteries | -7,800 | 25,866 | 18,066 | 10,540 | 9,000 | 9,000 | 13,850 |
| Roseneath Revitalization | -1,500 | 1,500 | 0 | 0 | 0 | 0 | 10,000 |
| Planning | -63,500 | 254,847 | 191,347 | 172,880 | 158,020 | 149,020 | 122,750 |
| | -5,436,774 | 12,863,354 | 7,426,580 | 6,908,951 | 6,647,503 | 6,526,464 | 6,028,913 |

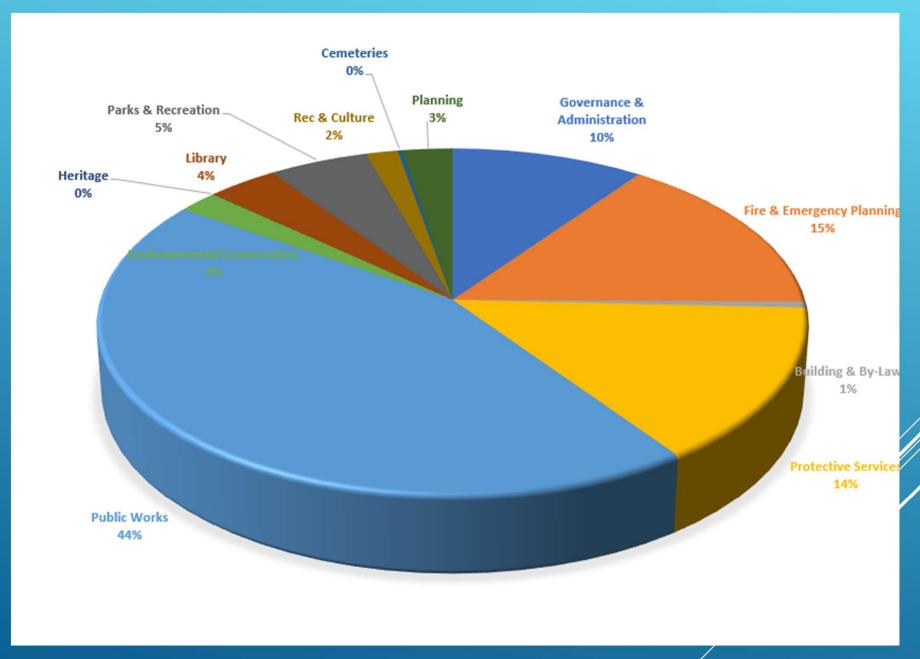
2023 BUDGET SUMMARY W/ EXPENDITURE BREAKDOWN

| | | | | | 2023 | 2022 | 2021 |
|---------------------------|------------|-----------|-----------|-----------|-------------|-------------|-------------|
| | | Operating | Capital | Payroll | Raised | Raised | Raised |
| | Revenues | Expenses | Expenses | Expenses | By Taxation | By Taxation | By Taxation |
| | | | | | | | |
| Other Revenues | -289,020 | 0 | 0 | 0 | -289,020 | -291,000 | -260,100 |
| Council | -10,000 | 76,481 | 13,000 | 93,532 | 173,014 | 199,903 | 215,250 |
| Admin | -1,188,393 | 1,131,290 | 22,500 | 887,998 | 853,396 | 780,381 | 713,590 |
| H & S | 0 | 0 | 0 | 0 | 0 | 0 | 45,100 |
| Fire | -855,060 | 955,292 | 447,000 | 567,465 | 1,114,698 | 873,293 | 724,903 |
| Building/By-Law | -271,436 | 94,316 | 3,000 | 217,410 | 43,290 | 64,208 | 57,175 |
| Animal Control/Livestock | -6,200 | 37,572 | 0 | 0 | 31,372 | 31,200 | 33,000 |
| Public Works | -2,184,132 | 2,405,415 | 1,779,679 | 1,293,869 | 3,294,831 | 3,179,671 | 3,008,929 |
| Environmental/Conservatio | 0 | 154,035 | 0 | 0 | 154,035 | 145,982 | 135,555 |
| Heritage | -52,500 | 3,698 | 50,000 | 0 | 1,198 | 3,519 | 1,405 |
| Rec & Culture | -124,694 | 180,022 | 31,006 | 35,733 | 122,066 | 102,845 | 74,655 |
| Library | -28,711 | 90,781 | 27,400 | 183,816 | 273,286 | 262,905 | 254,666 |
| Parks & Recreation | -292,440 | 217,166 | 122,040 | 333,973 | 380,739 | 314,701 | 411,990 |
| Emergency Measures | 0 | 7,220 | 0 | 8,066 | 15,286 | 18,066 | 24,666 |
| Police Services Board | -36,625 | 1,085,601 | 0 | 0 | 1,048,976 | 1,039,857 | 1,038,449 |
| Community Policing | -24,763 | 0 | 24,763 | 0 | 0 | 0 | 1,250 |
| Cemeteries | -7,800 | 25,866 | 0 | 0 | 18,066 | 10,540 | 9,000 |
| Roseneath Revitalization | -1,500 | 1,500 | 0 | 0 | 0 | 0 | 0 |
| Planning | -63,500 | 61,902 | 0 | 192,945 | 191,347 | 172,880 | 158,020 |
| | -5,436,774 | 6,528,157 | 2,520,388 | 3,814,809 | 7,426,580 | 6,908,951 | 6,647,503 |

WHERE THE EXPENDITURES ARE BUDGETED IN 2023



WHERE YOUR TAX DOLLARS ARE GOING IN 2023



PROPERTY TAXES

- The average assessment of a residential property is \$306,000, which equates to \$1,795.31 for township taxes. (A \$93.34 tax increase) This does not include the county or education rates.
- The education rates are remaining the same and the county rates are estimated to change by just under 6%. Therefore, a residential taxpayer will see an estimated overall 4.72% increase or \$59.61 increase per \$100,000 of assessment.

I would like to thank department heads, the Library Board, the Heritage Committee, the Police Services Board, Council, staff and everyone else that assisted in making this budget process successful!

CLOSING REMARKS

